



Online training course

### Starter level 1




## Responsibilities

- Ensure all swimmers experience a fair start
- Have control
- Makes recommendations:
  - delay or disobey
  - started before the starting signal




- Pens and/or pencils
- Meet program
- Whistle
- Stopwatch & clipboard
- Starting equipment
  - Pistol
  - Horn & light
  - Whistle & flag
  - ► PA
  - Electronic

### Equipment











# Volume control

### Starting device



Light

Dolphin

CROPHONE 1

MICROPHONE 2 | EXTERNAL STROBE

Solonado.

# Dolphin timing System








## Referee Starter team working

- Start "over the top"?
- Talk to swimmers?
  - Stand down"
  - "Leave the water"
  - "Move down the lane ropes"
- Program review
- Multi-class assistance?



# Rules (1/3)

- swimmers over to the Starter until the race has commenced.
- signal.
- $\bullet$ the decision of the Referee.

• The Starter has full control of the swimmers from the time the Referee turns the

 The start in Freestyle, Breaststroke, Butterfly and Individual Medley races shall be with a dive. On the long whistle from the Referee the swimmers shall step onto the starting platform and remain there. On the Starter's command "Take your Marks", they shall immediately take up a starting position with at least one foot at the front of the starting platforms. The position of the hands is not relevant. When all swimmers are stationary, the Starter shall give the starting

The Starter shall have power to decide whether the start is fair, subject only to



TUS

### HANCOCK


### HANCOCK PROSPECTING

AND REAL PROPERTY AND ADDRESS OF TAXABLE PROPERTY.

A REPORT OF THE REPORT OF THE PARTY OF THE


BRI/B/

TION



### Avoid unreasonable delay

- "Stand down"
- Starting device failure



# Rules (2/3)

- swimmers are stationary, the Starter shall give the starting signal.
- end wall or face of the touchpad. Bending the toes over the top of the touchpad is prohibited.

• The start in Backstroke and Medley Relay races shall be from the water. At the Referee's first long whistle the swimmers shall immediately enter the water. At the Referee's second long whistle the swimmers shall return without undue delay to the starting position. When all swimmers have assumed their starting positions, the Starter shall give the command "Take your Marks". When all

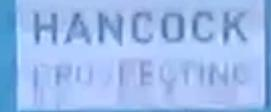
• Prior to the starting signal, the swimmers shall line up in the water facing the starting end, with both hands holding the starting grips. Standing in or on the gutter or bending the toes over the lip of the gutter is prohibited. When using a Backstroke Ledge at the start, the toes of both feet must be in contact with the



100

7L

191 89



### HANCOCK PROSPECTING


BRI/BAN

ATION

And the second second

D

FOUR



## Rules (3/3)

- Any swimmer starting before the starting signal has been given, shall be disqualified.
- completion of the race.
- $\bullet$ confirmed by both the Starter and the Referee.

• If the starting signal sounds before the disqualification is declared, the race shall continue and the swimmer or swimmers shall be disqualified upon

• If the disqualification is declared before the starting signal, the signal shall not be given, but the remaining swimmers shall be called back and start again.

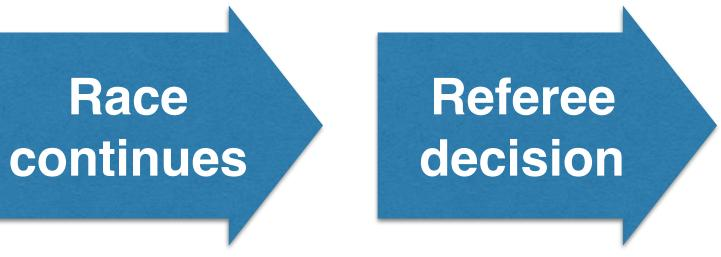
A disqualification for starting before the starting signal must be observed and



### **Report before the starting signal**


### Starting signal sounds before report

### How it works



### Infractions


- Started before the starting signal
  - all stationary before the starting signal
  - Starter and Referee agree
- Delaying the start
- Wilfully disobeying an order
- Misconduct at the start



## "take your marks"

- Even speaking voice
- Good microphone technique
- Alleviate any nerves






- Recall after the start
- Starting "over the top"
- When to move into position
- Announcing protocol
- Inexperienced swimmers assistance
- Pistol positioning

### Other details



## Multi-class swimmers

- Exceptions to the rules
- Hints
  - Light
  - Not from the platform
  - Not standing
  - Assistance
  - Towel
  - Approved device



### Handicap events

- Start at different times
- "Get ready"
- "Go"
- Check starter reports



### Summary

- Objectives
- Equipment
- Preparation
- Rules and Infractions
- "Take your marks"
- Details and scenarios



### Thank you



Directed by the Swimming NSW Technical Swimming Committee with considerable assistance from Swimming Australia Produced by Mensard Content correct as at June 2017